


The Centre for Biofield Sciences.



#### The Centre for Biofield Sciences



### Using Energy Field Imaging to show disease





### CBS's PIP energy field tool shows the effects of CAM modalities.











### UNESCO Chair World Peace Centre The CBS HQ in Exeter UK





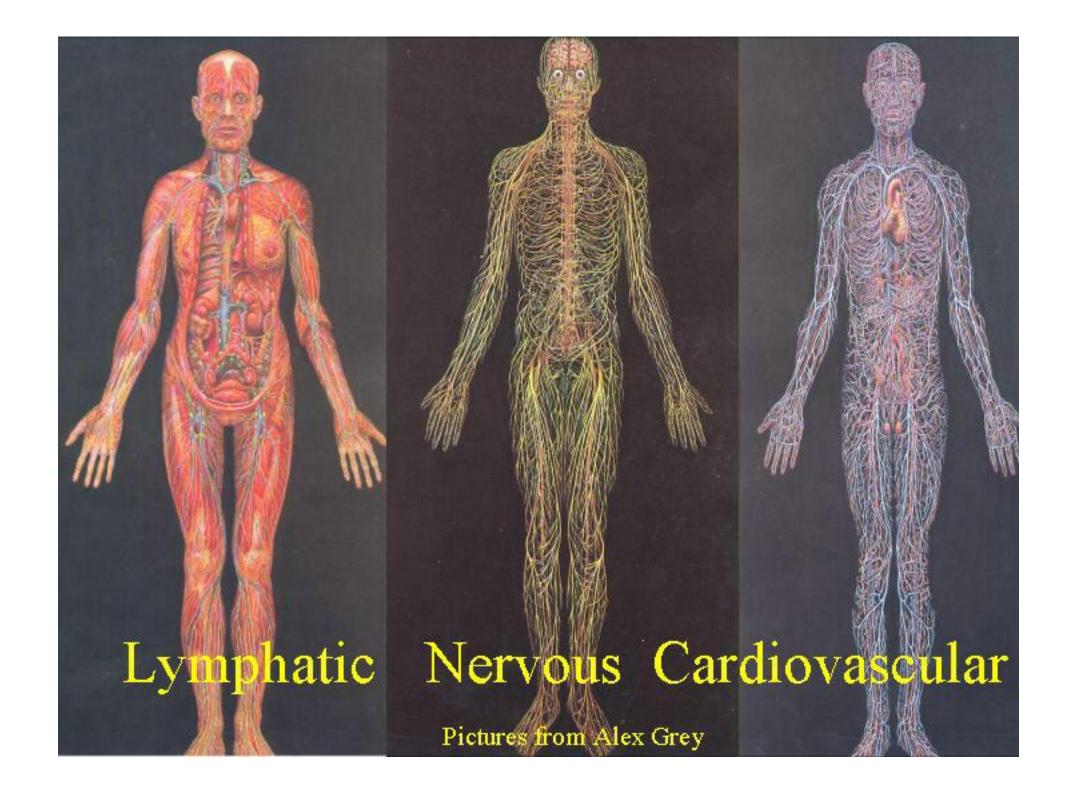








#### Centre for Biofield Sciences (CBS).

- CBS is creating a tool box of energy field assessment technologies to help assist the integrated therapy team in evaluating or triangulating an individuals health trajectory™
- This process is aided by comparison of scans to CBS's Atlas of HEF and biofield maps and data that details the stage of onset of each disease state.
- We are now moving away from problem and system based medicine to solution based medicine.

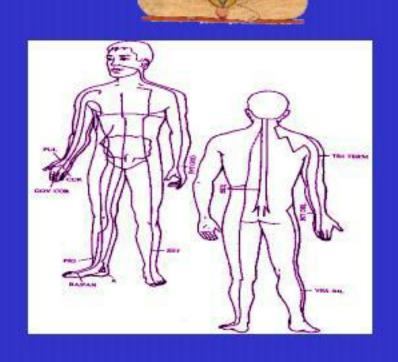






Universal concurrence on HEF

- Anatomy and Physiology of the human body is uniform wherever a Dr. is from.
- In the same way all TCM and CAM practitioners work with the same meridian channels.
- Diverse gnostic and yogic traditions recognize the 7 major plexii or chakras.



#### The Meridians – Energy Channels

- Pioneering experiments
  - •Voll EAV
  - •Becker DC potential over meridian

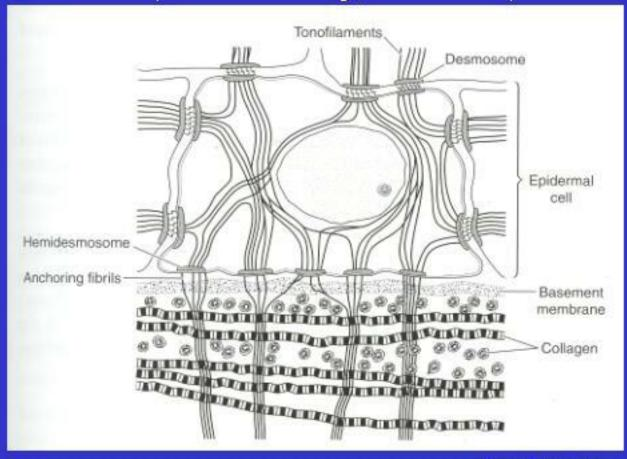
•Pierre de Vernejoul - Injected radioactive tracer into acupoints

PIP image (Filter type: Monet) taken of patient's right arm appears to highlight energy channel which may indicate meridian



#### Collagen fibres – pathway for meridians

continuous connective tissue running throughout whole body.
 Liquid crystalline - Forms ideal conductor for transfer of many of these bio electromagnetic energies
 (Scott – Mumby, Oschmann)



Oschmann

### Ancient Texts & Modern Knowledge

#### Chakras & Endocrine System

Chakras are Etheric, not physical so associations are fluid not crystalline



Crown

Brow

Throat

Heart

Solar

Navel

Base

Cerebral Cortex

Hypothalamus

Cervical ganglia

Heart Plexus

Solar Plexus

Sacral

Sacro-coccygeal

Coccygeal

Lumbar

Pituitary

Pineal

**Thyroid** 

**Thymus** 

Adrenals

**Pancreas** 

Sex Orgs

### Chakras – energy centres

- Spinning vortices
- Transformers of energy
- Detection
  - Motoyama Changes in field in space around the body
  - Valerie Hunt Electrodes attached to skin GSR
  - Harry Oldfield ESM changes in frequencies



### CBS Has Identified 7 Stages of Each Disease State


- · Primary pre-symptomatic
- · Secondary pre-symptomatic Pre-medical
- Primary Symptomatic
- Symptomatic with pain medical
- Acute
- Chronic
- Terminal or remission Post-medical



An example of the primary pre-symptomatic stage where early detection can prevent disease

### Ancient energy field imaging







## EM Cellular Communication? Scientifically Explored

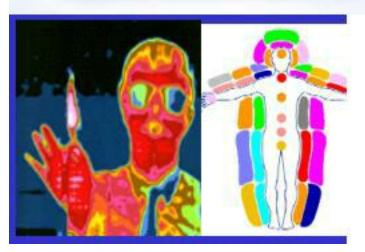


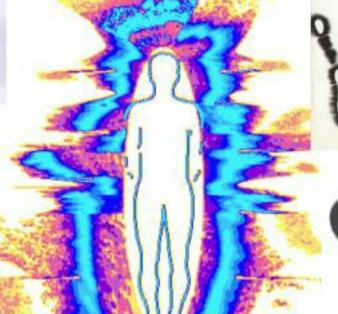
















Junk food diet



**Health food diet** 


### Semyon Kirlian's Electrography












# Phantom Leaf Experiment First visual evidence for existence of Energy Fields

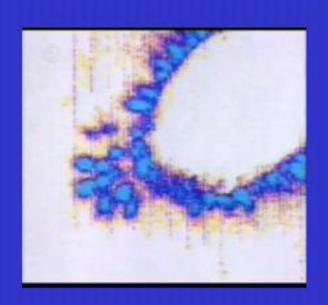




### Kirlian: GARLIC & PEPPER We are what we Eat



### GDV - Korotkov











### Resonant Field Imaging -RFI

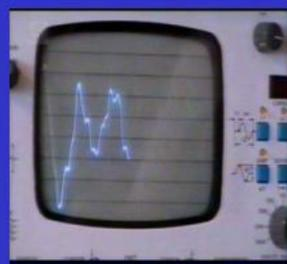


### SQUID – John Zimmerman









The fields studied with the SQUID are the same fields that sensitive individuals have talked about for centuries - Oschman

#### Biolumanetics and VRIC

- Patrick Richards
- Identify relative health of an individual based on the coherence of photo
- Homeopathic applications







Luminator

### Acu-point detection





Reinhold Voll – Catalogued many more acupuncture points than classically acknowledged using GSR – EAV 96000 ohms on acupoint – 2 000 000 normal

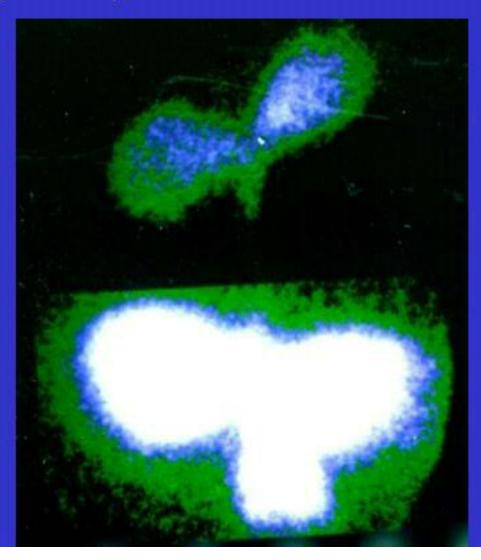
#### Acu Scannerl Acuvision - 04

- •Reveals induced luminescence of points Kirlian-based approach
- ·Can assess biological state

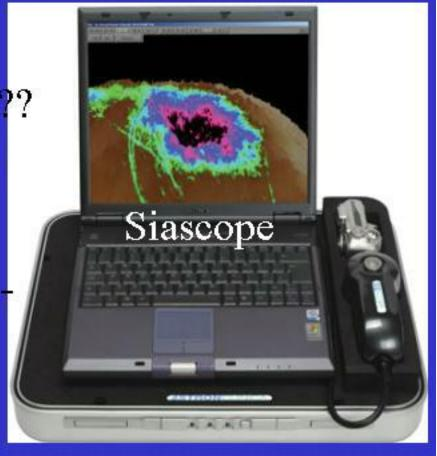
Living system emitting biophotons (the plant below in comparison with the same plant above not emitting biophotons)

"we are light beings"

Einstein
Gurvich, Fritz Albert Popp
Ultra weak photon
emissions emitted by all
living systems
Extent of emission reflects
functional health
Originates in DNA!



- Psychometries
- PET, CAT & fMRI MRI2??
- SQUID John Zimmerman
- Visible Light Analysis -
- Far Infrared Backscattering
  Busby 2004
- Cellular Communication -Amino Acids – Busby 2004



Information must first be detected before we can translate it & learn to communicate with it!

### Harry Oldfield developer of PIP and ESM




- 2002 elected to the Royal college of microscopy.
- Qualified homeopath.
- Inventor of electrocrystal therapy, polycontrast interference photography and electro transplant therapy.



#### Fresh Human Blood

• Stage 1

 CHEFR is exploring the potential of holistic blood testing

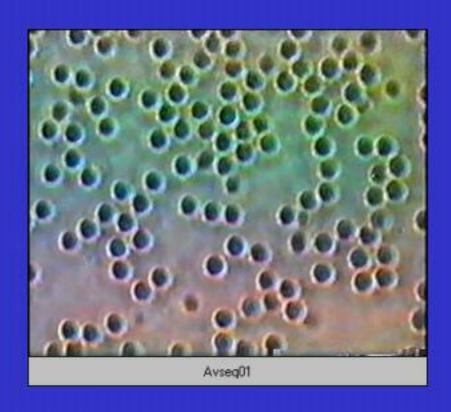




### Human blood after 30 mins

• Stage 2

 CHEFR is devising a blood luminosity and vibrancy test

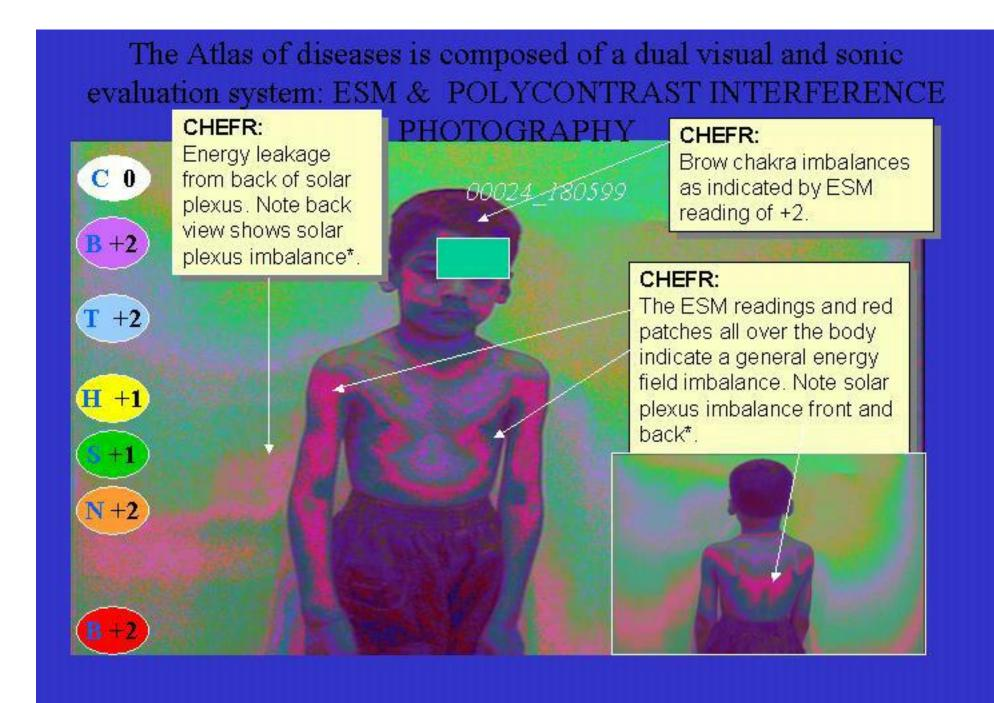


## Human blood after exposure to a bacteria

Stage 3


 CHEFR invites other research projects and proposals






### Common patterns: blocked chakras











### Loss of colour band clarity

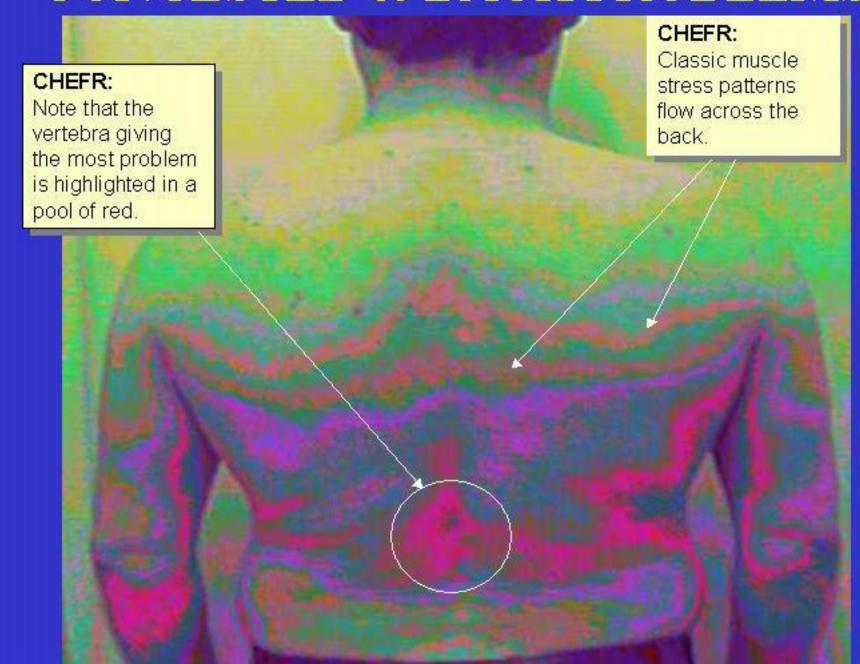


### Energy Fields



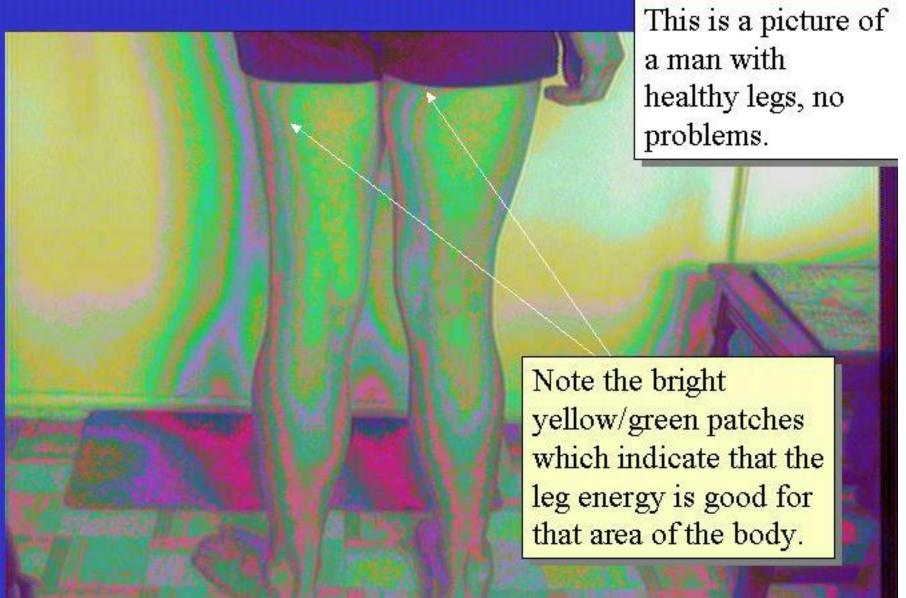


# CONGESTED & BACK PROBLEMS










# Stress and Ease Notice the difference in energy



19th October '99 - 29th October '99 at WPC India

Correlated with visitor feeling stressed on left and more relaxed on right

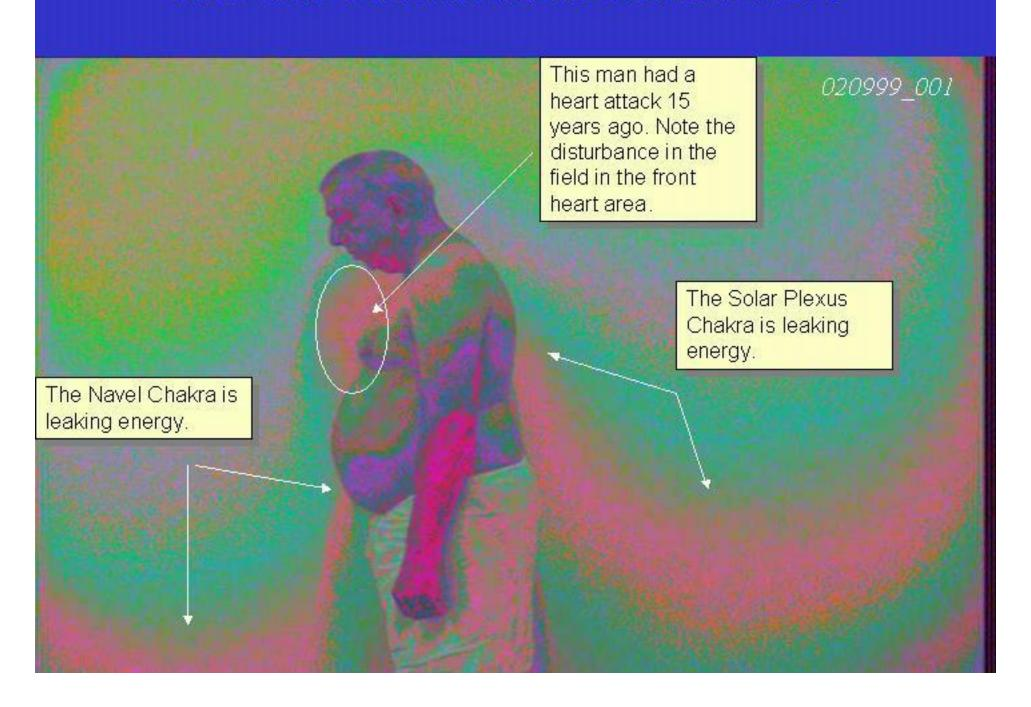
# A set of PIP Energy Scans provides assessment information relating to physical symptoms and pain

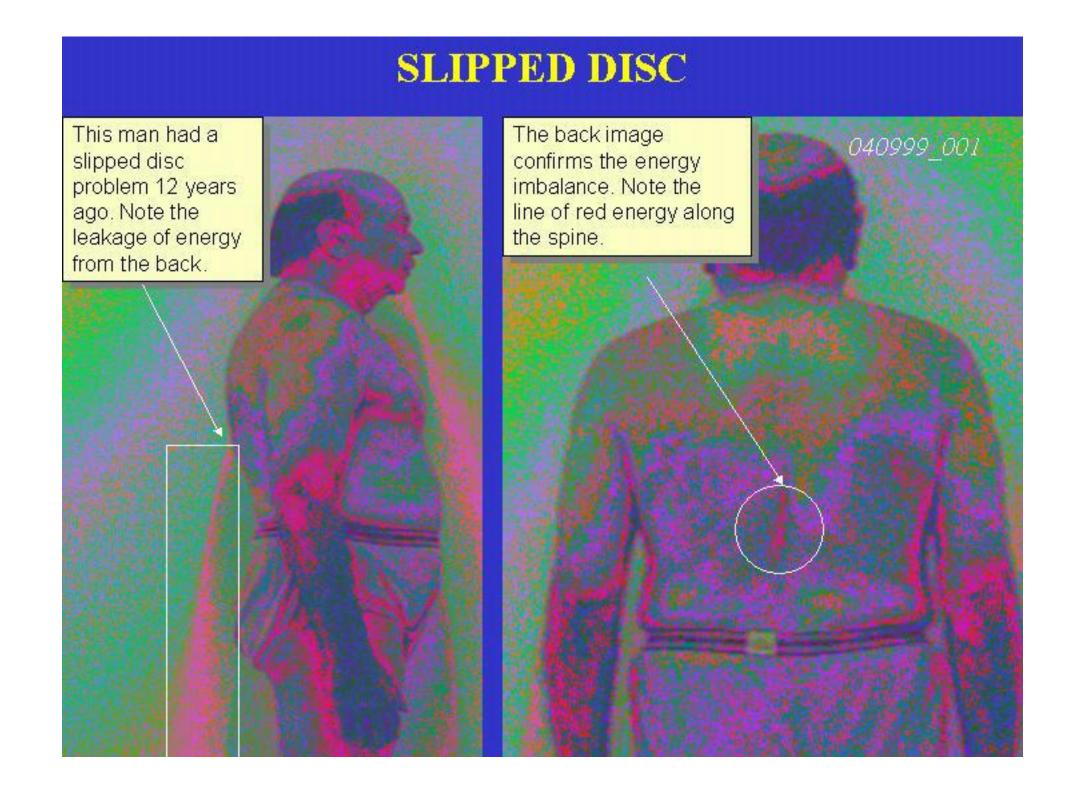


### **HEART BY-PASS OPERATION**



### **HEART ATTACK 15 YEARS AGO**





# Congested Colon Compare the energy

Before and After EleCT Treatment




# PIP Shows Healing Increased Vibrancy of the Energy Field During Treatment BEFORE AND DURING





# Energy Healing in sequence









# PIP Shows Healing Increased Vibrancy and Light



Before - During Healing

# Energy projection from hands



Healers can generate biomagnetic fields >1,000 times normal human Seto et al


# PIP Shows Benefits of Yoga


Notice the white light that appears during Yoga

**BEFORE** 

**AND** 

DURING





## PIP Indicates Effectiveness of 'Self' Massage Less Throat Congestion After Massaging Himself



Before - During - After Self-Healing

# Flower essences




No remedy



Holding remedy (Blue Iris)

# REFLEXOLOGY



**During reflexology** 



Identifying imbalances

# Water








Charged Water

### Harmonising the field





# Thank you

- www.biofieldsciences.com www.theenergycentre.org
- www.chefr.com
- info@biofieldsciences.com
- CHEFR Energy Field Imaging Training.
- 12th-13th February, Mumbai
- 26th-27th February, MIT Pune
- please register after this lecture.

# REFERENCES

- Coghill, R., and Oldfield, H (1988) The Dark Side of the Brain: Major Discoveries in the Use of Kirlian Photography and Electro-Crystal Therapy. Element Books Ltd. ISBN 1-85230-025-6.
- •Gerber, R (1988) Vibrational Medicine. Bear & Co, USA. ISBN 0-939680-46-7
- McTaggart, Lynne (2001) The Field: The Quest for the secret force of the universe, Harper Collins, ISBN: 0 7225 3764 6
- Oschmann (2000) Energy Medicine The Scientific Basis Churchill Livingstone ISBN 0-443-06261-7
- Scott Mumby (1999) Virtual Medicine Thorsons ISBN 0-7225-3823-5

### www.biofieldsciences.com/ Human-energy-field.htm

http://www.biofieldsciences.com/ppa1.html

A video of this presentation is available on the above website.

http://www.biofieldsciences.com/ppa1.html#